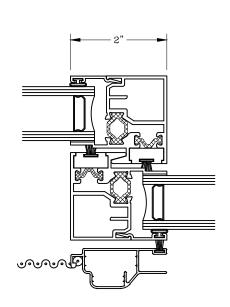
## Sliding Glass Door - 4" Interlock Options



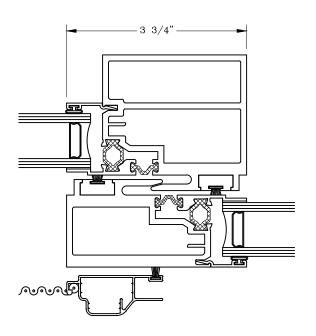
Series: S0900 Manufacturing Code: S0911

Drawing 1/2 Scale – For Custom Size Drawing Contact Graham

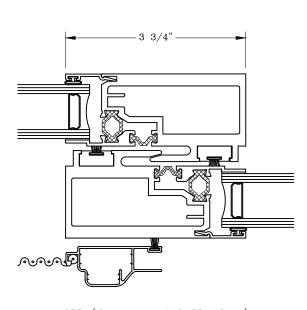
Note: Sealant Not Shown On Details. Referentived likestaltestical likestalt



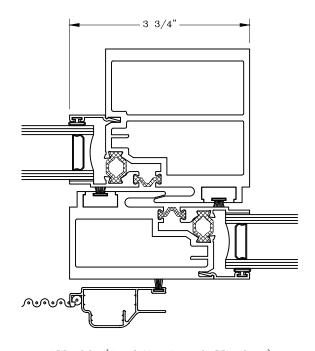
LC (Light Commercial)



AW-40 (Architectural Window)



CW (Commercial Window)



AW-60 (Architectural Window)