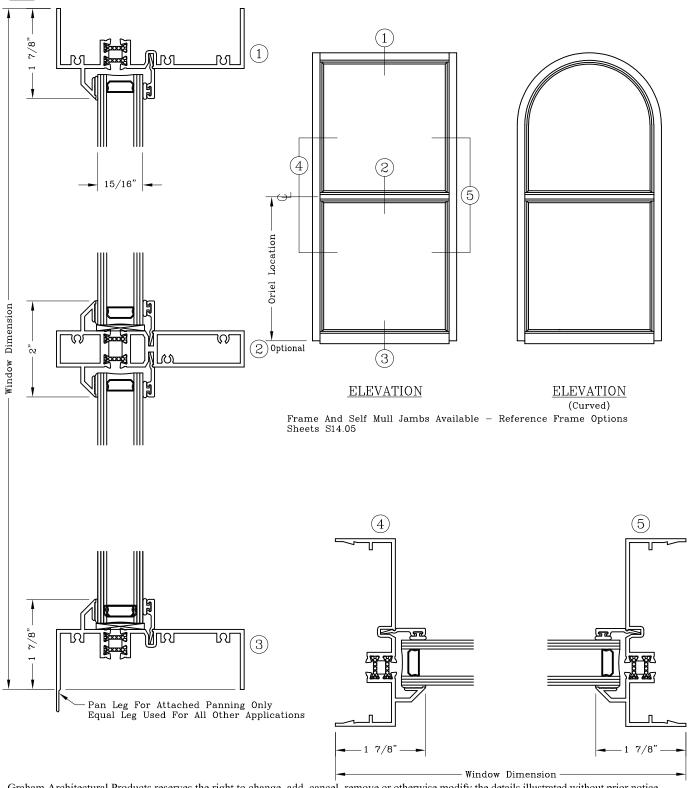
## Fixed Historic - 4"



Series: S1400 Manufacturing Code: S1401

Drawing 1/2 Scale - For Custom Size Drawing Contact Graham

Note: Sealant Not Shown On Details. Refer To General Installation Instructions.



Graham Architectural Products reserves the right to change, add, cancel, remove or otherwise modify the details illustrated without prior notice.

1551 Mt. Rose Avenue, York, Pennsylvania 17403-2909 717.849.8100 Toll Free: 800/755-6274

Web Site: www.grahamwindows.com

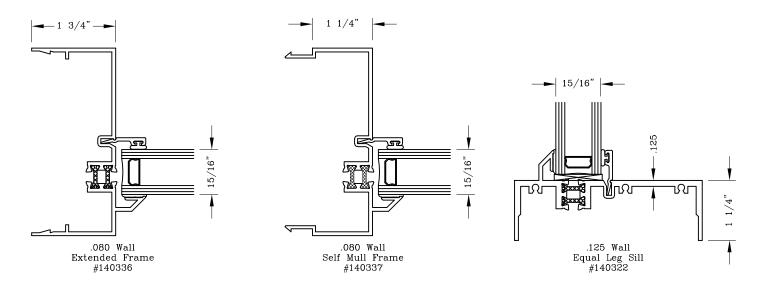
## Fixed Historic - 4" Frame Options



Series: S1400 Manufacturing Code: S1405

Drawing 1/2 Scale - For Custom Size Drawing Contact Graham

Note: Sealant Not Shown On Details. Refer To General Installation Instructions.



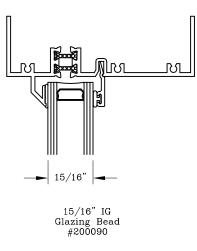
## Fixed Historic - 4" Glazing Options

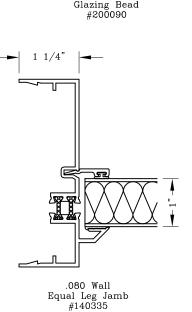


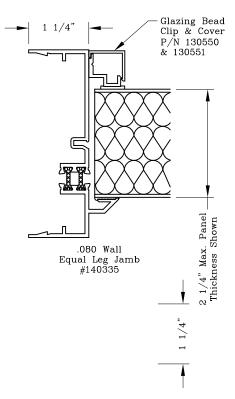
Series: S1400 Manufacturing Code: S1406

Drawing 1/2 Scale - For Custom Size Drawing Contact Graham

Note: Sealant Not Shown On Details. Refer To General Installation Instructions.





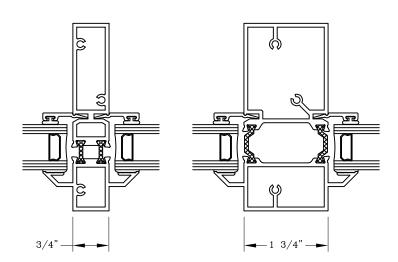


## FIxed Historic - 4" Intermediate Options



Series: S1400 Manufacturing Code: S1407

Drawing 1/2 Scale - For Custom Size Drawing Contact Graham Note: Sealant Not Shown On Details. Refer To General Installation Instructions.



Vertical Intermediate #140339 Vertical Intermediate #140340